

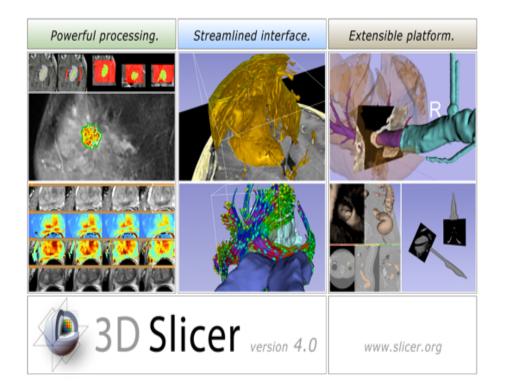


3D Data Loading and Visualization

Sonia Pujol, Ph.D.

Surgical Planning Laboratory Harvard University

3DSlicer



Slicer is a freely available open-source platform for segmentation, registration and 3D visualization of medical imaging data.

3DSlicer is a multi-institutional effort supported by the National Institute of Health.

Translational research



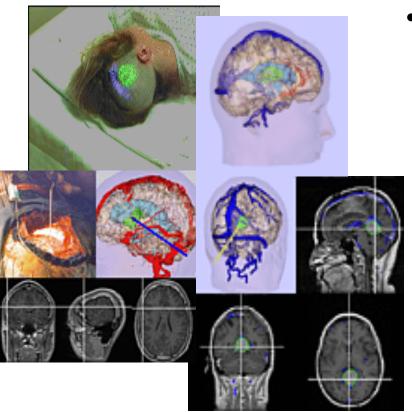
An open-source environment for software developers



An end-user application for clinical investigators and scientists

3D Slicer: an open-source platform for *translating* innovative algorithms into clinical research applications

3DSlicer History

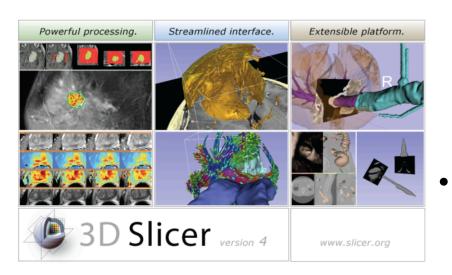


 1997: Slicer started as a research project between the Surgical Planning Lab (Harvard) and the CSAIL (MIT)

Image Courtesy of the CSAIL, MIT

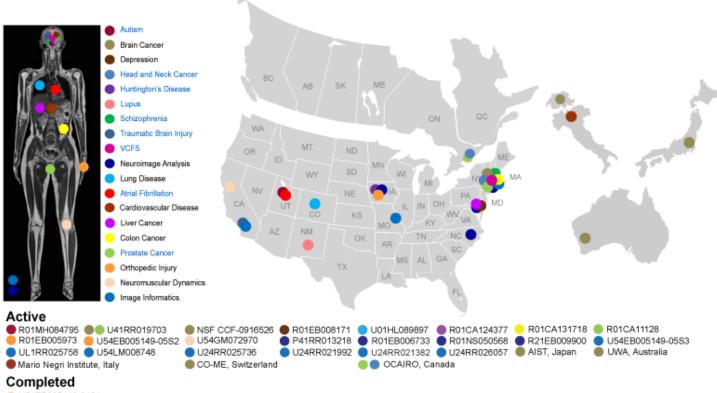
3DSlicer History

 \bullet



- 1997: Slicer started as a research project between the Surgical Planning Lab (Harvard) and the CSAIL (MIT)
- 2016: Multi-institution effort to share the latest advances in image analysis with clinicians and scientists

A Multi-institution Effort



- U54EB005149-04S1
- Infrastructure grants fund the platform
- Collaborative projects (e.g. Canada, Japan, Australia, Italy) fund the application packages

Slicer Is Open

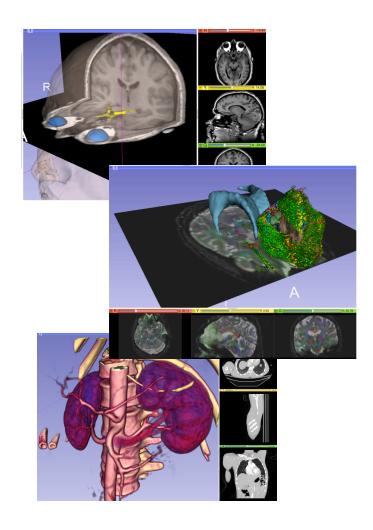
Madrid 2012

- Open Science
 - Open Source + Open Data + Open Community



Courtesy R. Kikinis

Slicer Open Community



- 80 authorized developers contributing to the source code of Slicer
- Over 700 subscribers on Slicer user and Slicer developer mailing list

3D Slicer in practice



Download Slicer4

the free cross-platform open-source medical image processing and visualization system

You are one click away from downloading 3D Slicer, a free and open-source platform for analyzing and understanding medical image data. Created

through multiple grants from the US National Institutes of Health (NIH) over almost two decades, Slicer brings powerful medical image processing, visualization, and data analysis tools within reach of everyone.

Slicer is built and tested on many hardware and software platforms. 3D Slicer runs on modern Windows, Mac OS X (10.7 and up), and a variety of Linux distributions.




- Slicer is open-source
- Slicer works on Windows, Linux, and Mac
- Slicer is distributed under a BSD-style license agreement with no restriction on use

Slicer: Behind the scenes

Safari File Edit View History I	Bookmarks Window Help								\$ \$ (D 🔲 🛜 🜒 🖃 11:07 AM 🔍
00		CDash	- Slicer4							<u>11</u>
+ http://www.cdash.org/slicer4	/index.php?project=Slicer4						¢	Qr Google	2	
	Countway Yahoo! eCommons dti_review									
RSNA 2011 - NAMIC	CDash - Slicer4		_	_		_	_			
gin All Dashboards									Monday	. November 28 2011 12:06:42 EST 🔊 🧑
5	Slicer4						2	licc	ar ic	s built every nig
🖌 Dashboard Calendar F	Previous Current Project									s built every mg
	WARNING: This CDash instance is running the bleeding	edge syn tr	unk CDash o	code. and is	updated fre	auentiv. You		n 14	lin	dows, Mac and
e changed by 1 author as of Sunday, Nov				,				IV	VIIIV	uuws, mac and
	Veniber 27 2011 - 22:00 EST									lattarma
htly-Packages							ᄂ	<u>nu</u>	хρ	latforms
Site	Build Name	Update					Build Lime			
	Windows7-VS2010-32bits-QT4.7.1-PythonQt-With-TcI-CLI-	Files	Error	Wąrn	Error	Warn	Not Run	Fạil	Pass	
ory-win7.kitware	Release @	0	0	0	2 ^{,2}	107	0	0	0	47 minutes ago
ory-mac-64bits.kitware	SnowLeopard-g++4.2.1-64bits-QT4.7-PythonQt-With-TcI-CLI- Release 🖗 🔍	1	0	0	0	14 ^{.0}	0	28 ⁴	459 <u>*</u>	9 hours ago
ory-ubuntu-64bits.kitware	Linux-g++4.4.3-64bits-QT4.7-PythonQt-With-TcI-CLI-Release	1	0	0	0	13 ⁴	0	28 ₋₁₈	459 ₋₁	13 hours ago
ory-win7.kitware	Windows7-VS2008-64bits-QT4.7.1-PythonQt-With-TcI-CLI- Release 92	0	0	0	0 ₋₂₄	1000 ⁴²⁰⁶	0	26 ^{,2}	461 ₋₂	4 hours ago
ory-win7.kitware	Windows7-VS2008-32bits-QT4.7.1-PythonQt-With-TcI-CLI- Release (%)	1	0	0	0.,,	1000 +272	0	24 ²	463 ₋₂	11 hours ago
ghtly					1					
Site	Build Name	Update		figure	Build		Test			Build Time
		Files	Error	Warn	Error	Warn	Not Run	Fạil	Pass	
ecube.kitware	SnowLeopard-gcc4.2.1-Qt4.7.0-PythonQt-With-Tcl-Release	1	0	0	27	190	0	96	391	11 hours ago
bi.sci.utah.edu	OpenSuse-c++4.5.0-64bits-QT4.6.3-PythonQt-With-TcI-NoCLI- Release Q	0	0	0	0	15	0	304	6	11 hours ago
kitware	Linux-g++4.4-QT4.6.3-PythonQt-CLI-Release	1	0	0	0	15 ^a	0	36.2	451 ⁴¹	3 hours ago
ory-ubuntu-64bits.kitware	Linux-g++4.4.3-QT4.7-PythonQt-With-Tcl-CLI-Valgrind-Release	0	0	0	0	13 ⁴⁰	0	27 ⁴ .9	460 ^{.4}	11 hours ago
ory-ubuntu-64bits.kitware	Linux-g++4.4.3-64bits-QT4.7-PythonQt-With-TcI-NoCLI- Coverage-Release	0	0	0	0	12.ª	0	23 ⁴¹	287 ₋₁	11 hours ago
armatha.kitware	Linux-g++4.3.3-QT4.7-PythonQt-With-Tcl-NoCLI-Release 🔍	0	0	0	0	12 ⁴²	0	22	288	12 hours ago
ntinuous										
Site	Build Name	Update	Con	figure	Build			Test		Build Time
		Files	Error	Warn	Error	Warn	Not Run	Fail	Pass	
ipi.sci.utah.edu	OpenSuse-c++4.5.0-64bits-QT4.6.3-PythonQt-With-Tcl-NoCLI- Release	2	0	0	0	0_1	0	304	6	1 hour ago 🛓

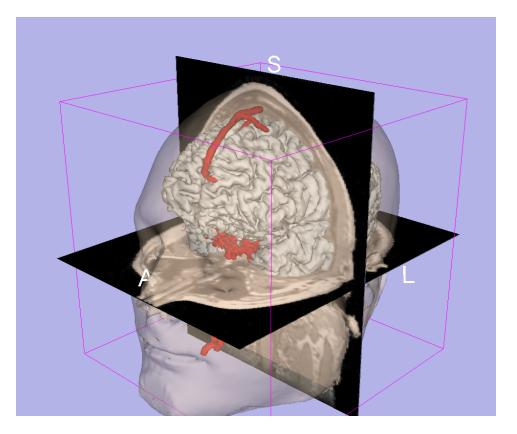
Slicer Training



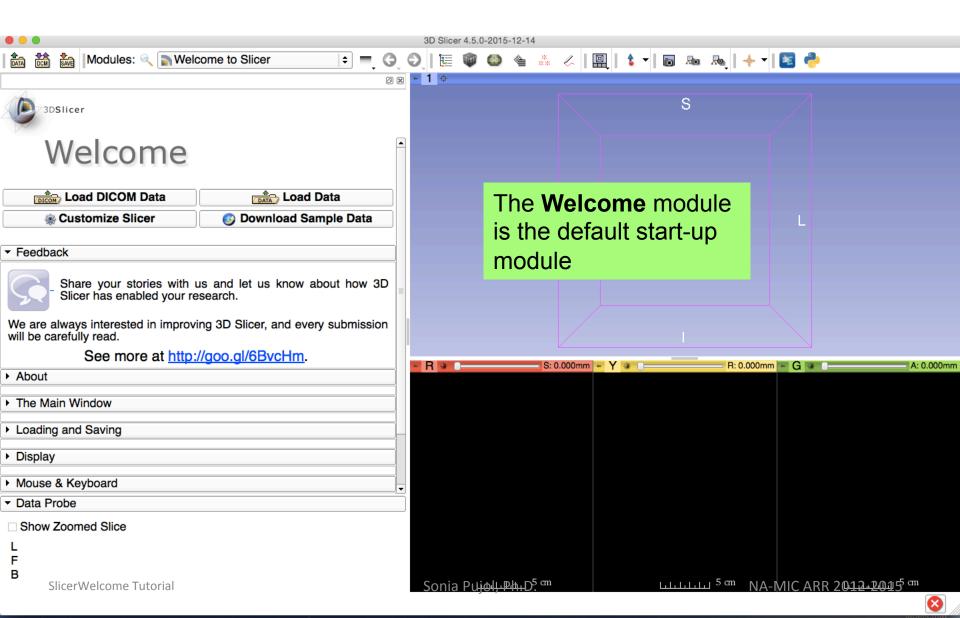
- Hands-on training workshops at national and international venues
- >2,300 clinicians, clinical researchers and scientists trained since 2005

3D Visualization of the Anatomy

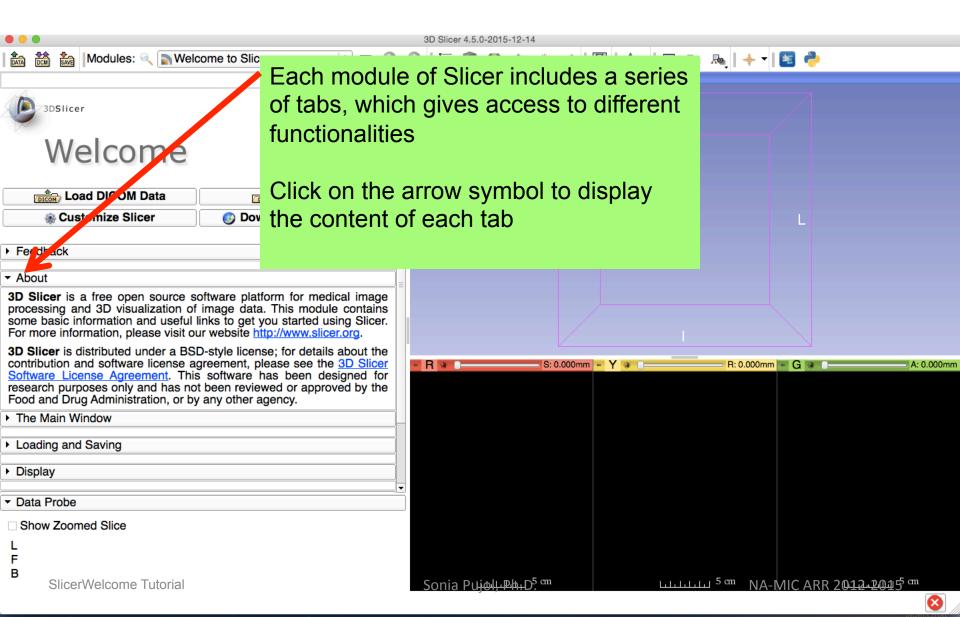
Following this tutorial, you will be able to load and visualize volumes within Slicer4, and to interact in 3D with structural images and models of the anatomy.



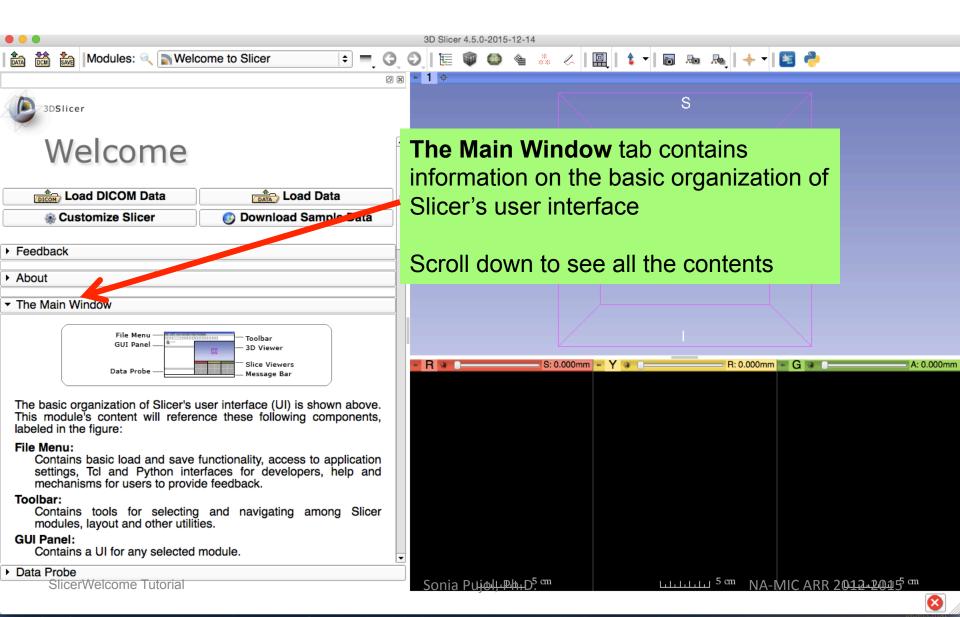
3DSlicer Version4



3DSlicer Version4



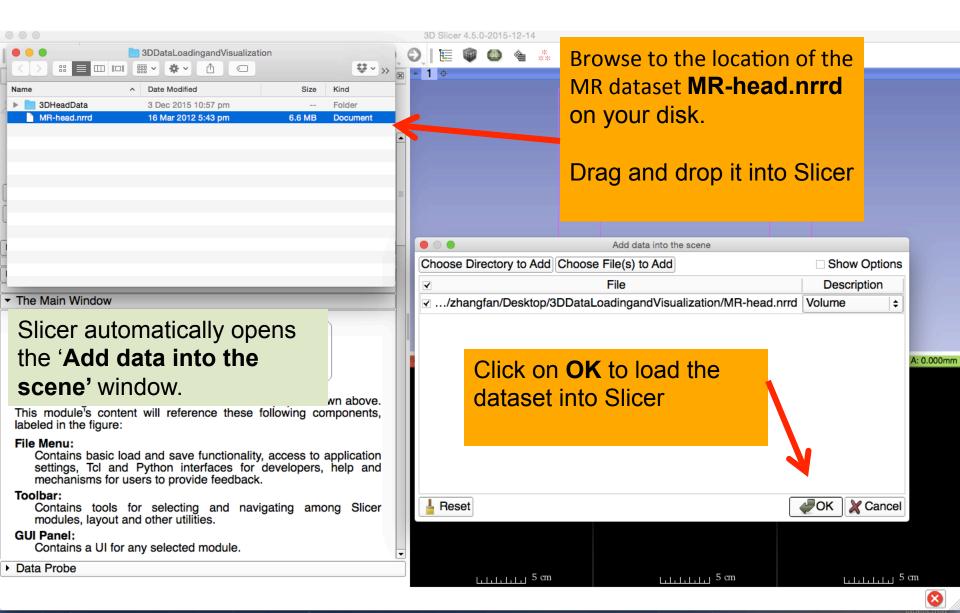
3DSlicer Version4

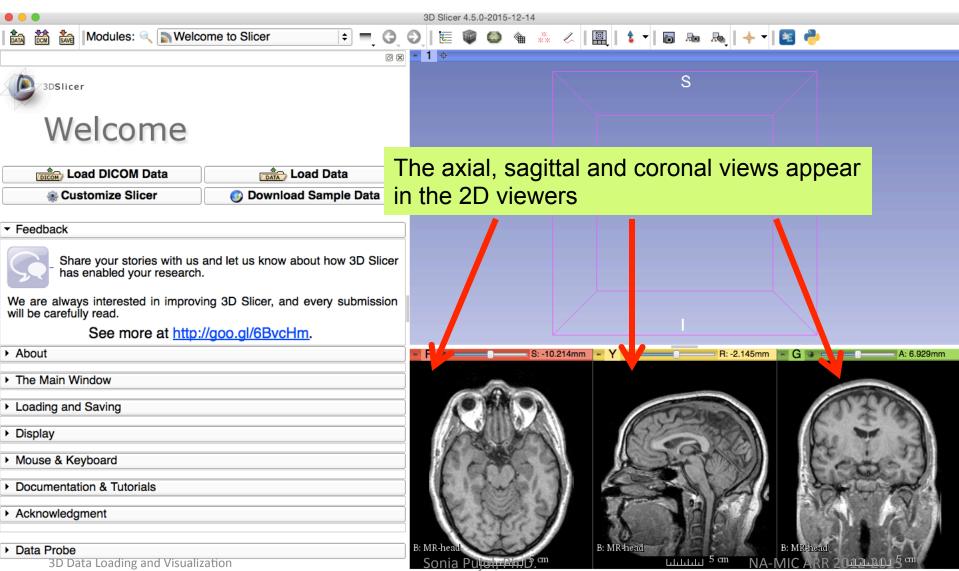


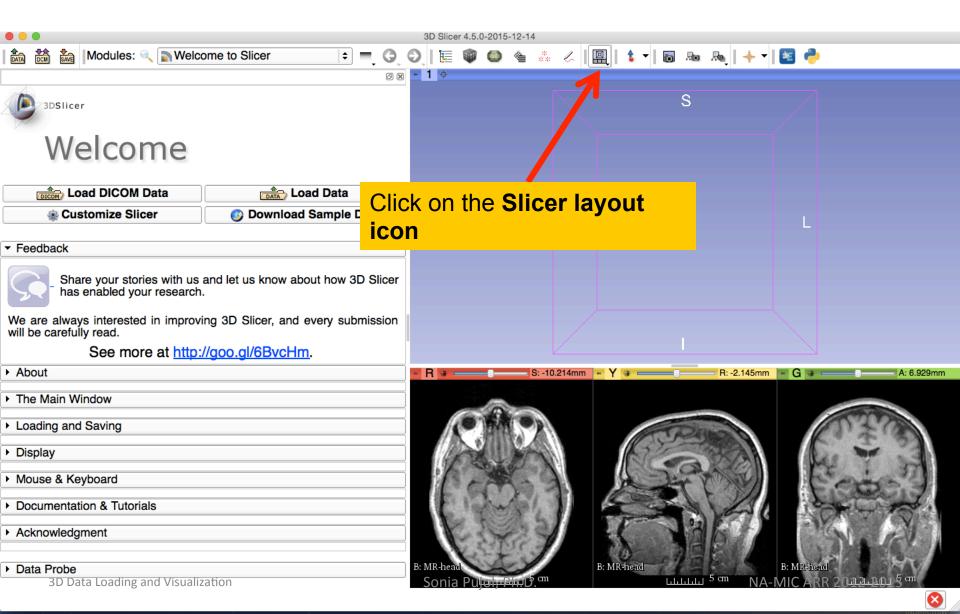
Slicer User Interface

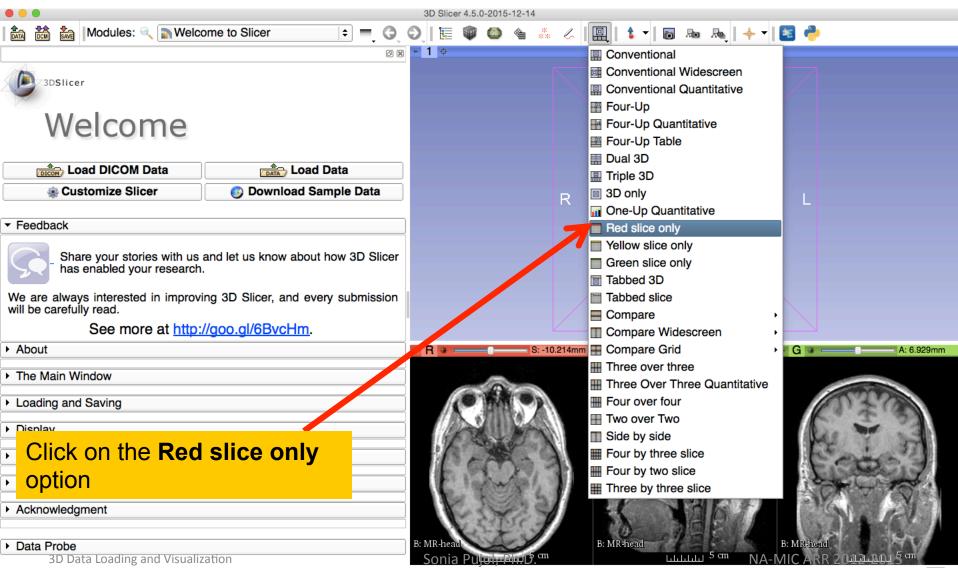
🚵 🚵 Modules: <	3D Slicer 4.4.0-2015-05-21 O O I I III IIII IIIIIIIIIIIIIIIIIIIII
3DSlicer Welcome	User Interface (UI) panel of Toolbar the Slicer Welcome Module
Load DICOM Data Customize Slicer Ownload Sample Data	
Feedback About The Main Window	3D Viewer
Loading and Saving Display Mouse & Keyboard	(See
Documentation & Tutorials Acknowledgment	2D anatomical viewers
▼ Data Probe: /Users/zhangfan/DocumentFan/3DHeadScene.mrml	
B B B B SlicerWelcome Tutorial	B: grayscale Some turbulut DM.D. B: grayscale Lititut 5 cm NA-MIC ARR 20 <u>4</u> 242015m

Slicer4

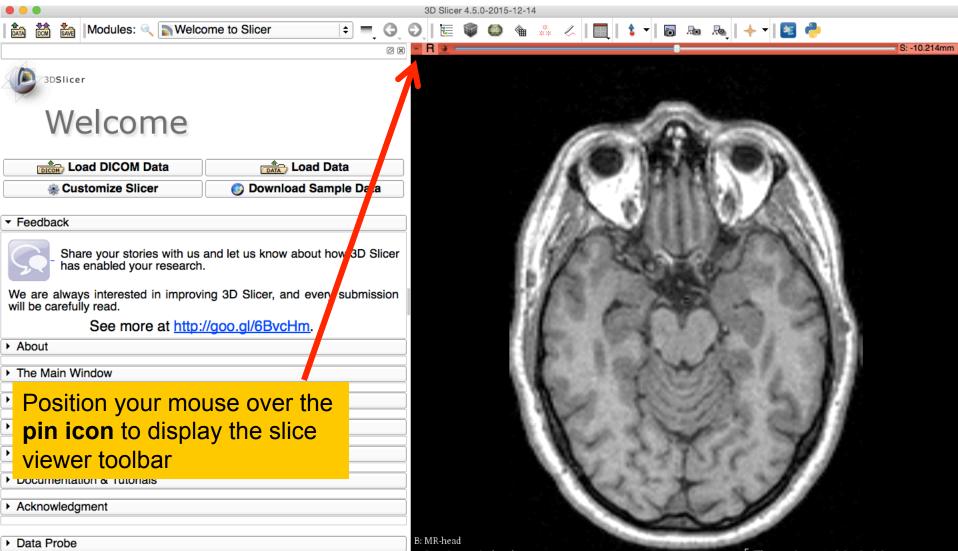




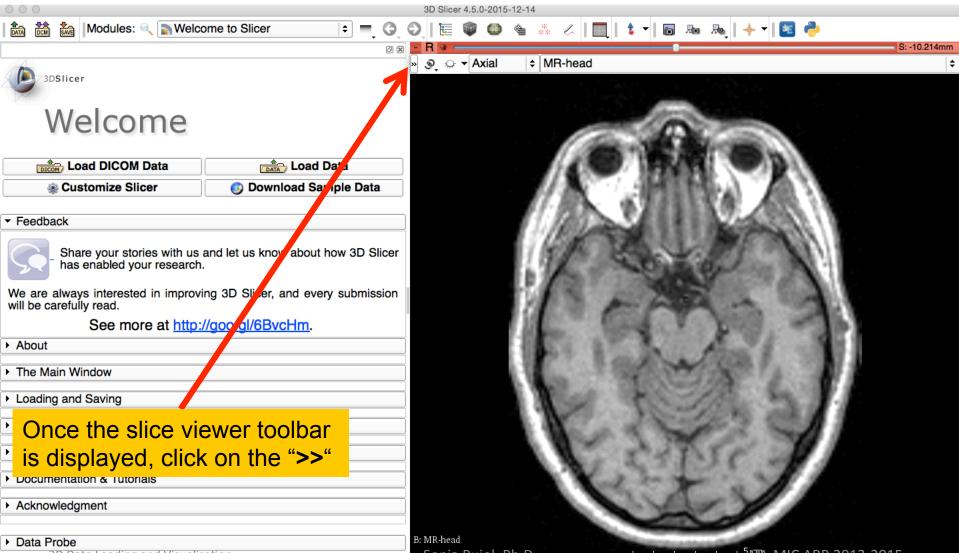




8



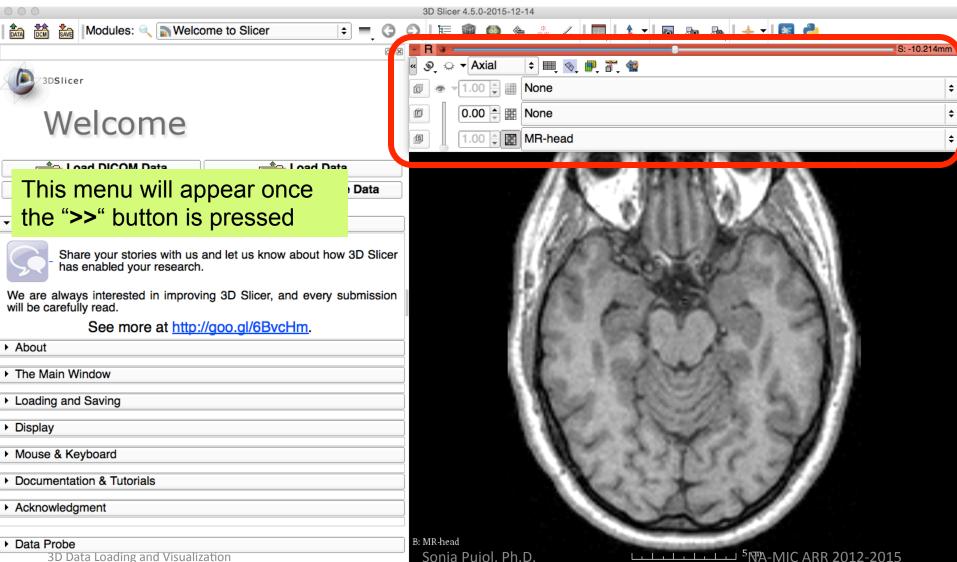
Sonia Puiol. Ph.D

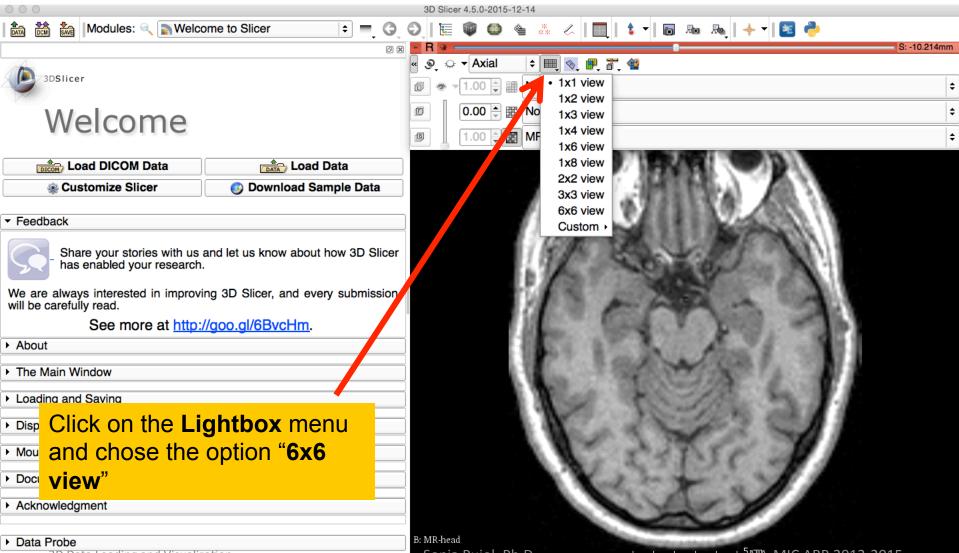


3D Data Loading and Visualization

Sonia Puiol. Ph.D

____⁵N™A-MIC ARR 2012-2015



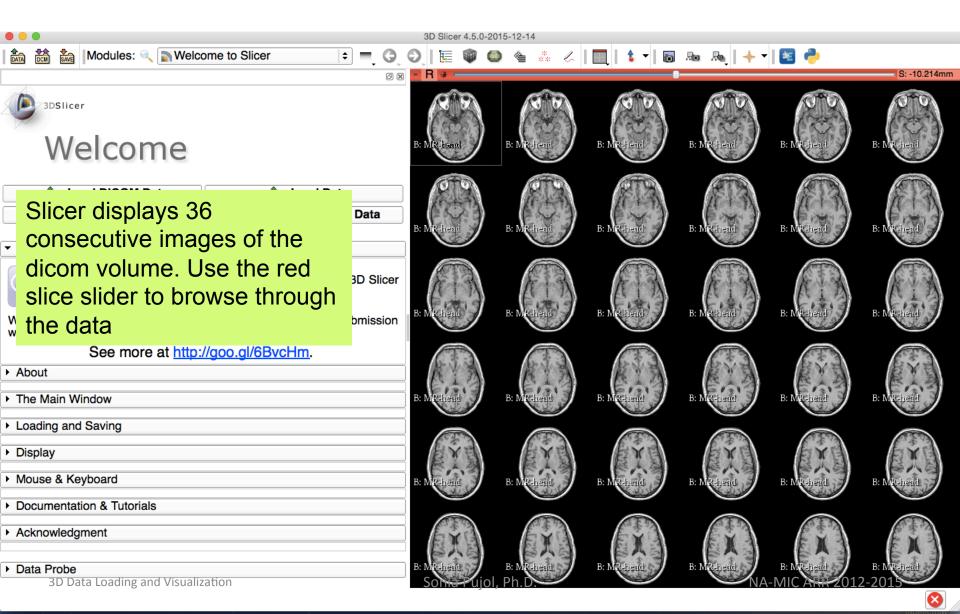


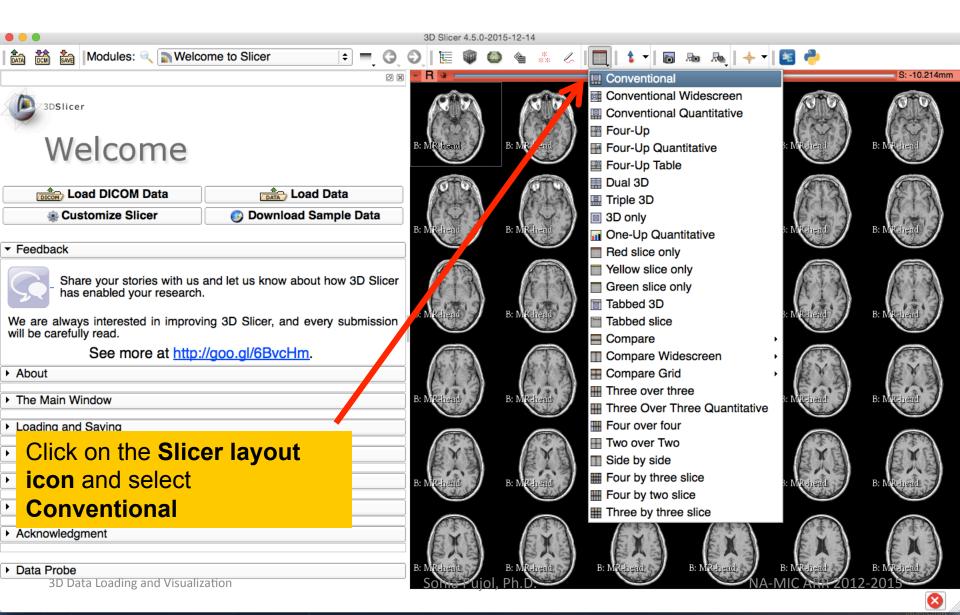
3D Data Loading and Visualization

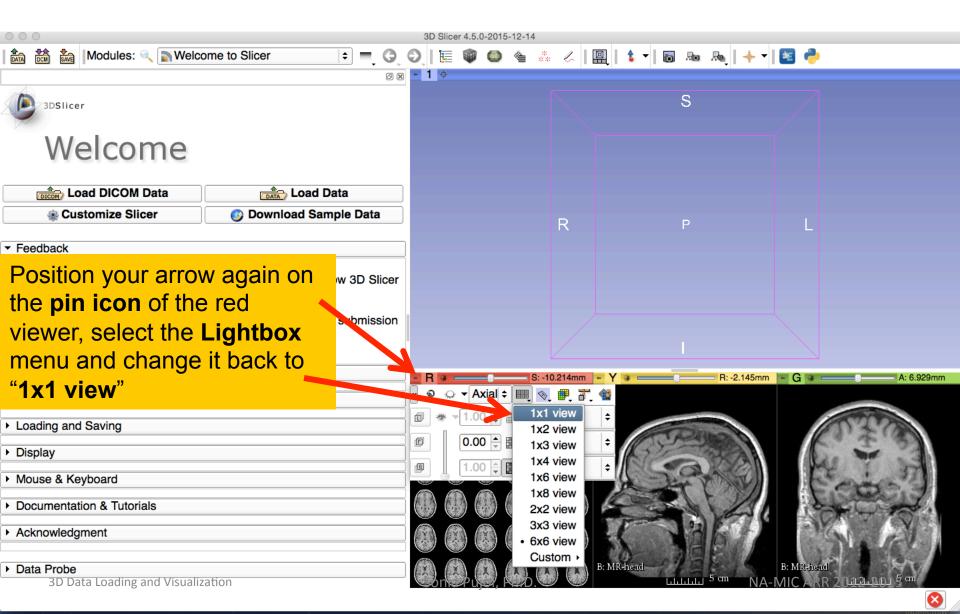
Sonia Pujol, Ph.D

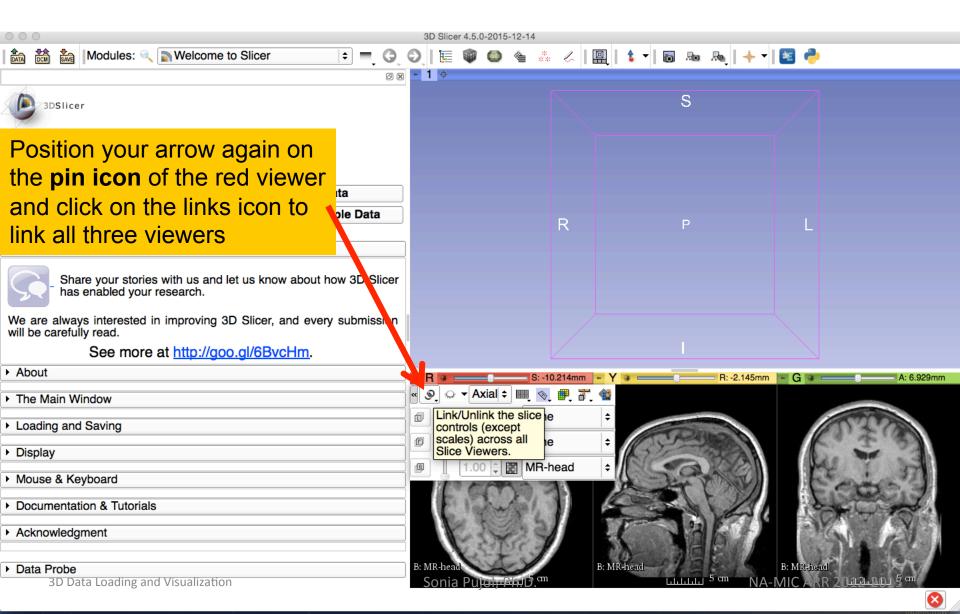
_____ ⁵№A-MIC ARR 2012-2015

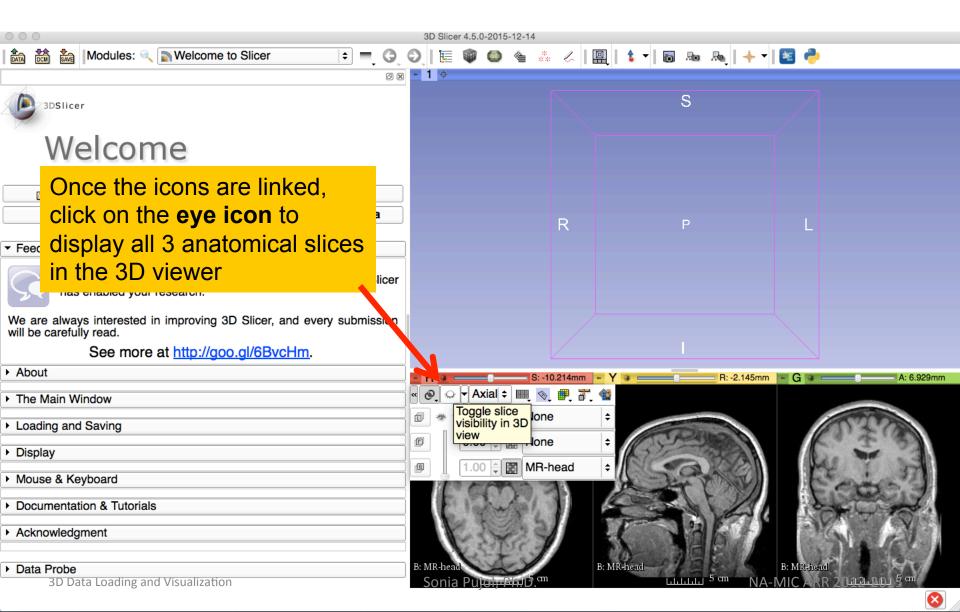


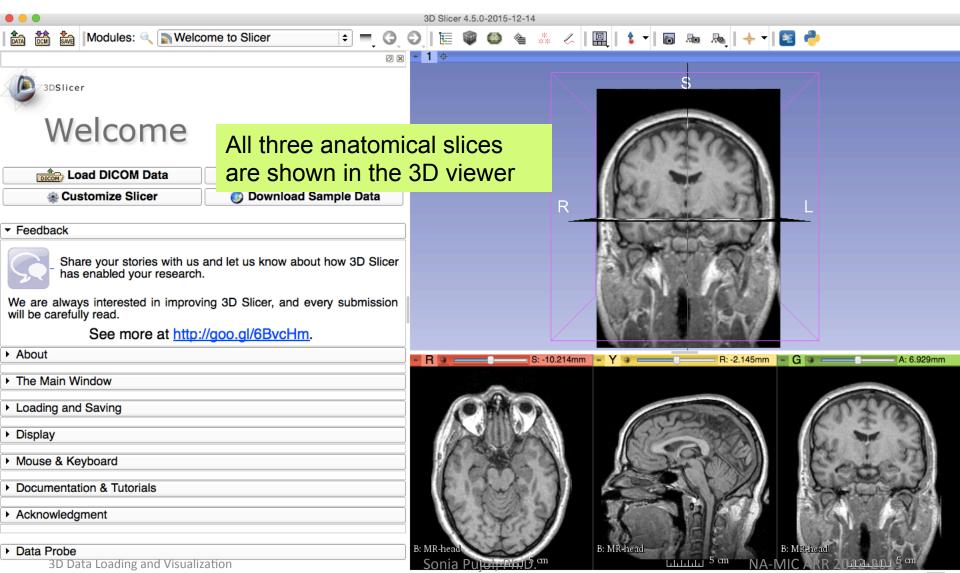


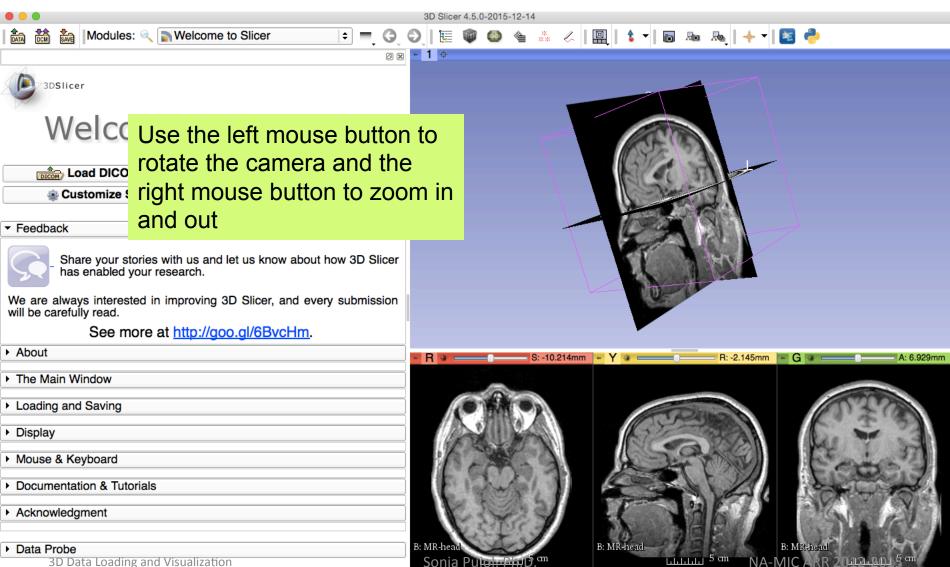




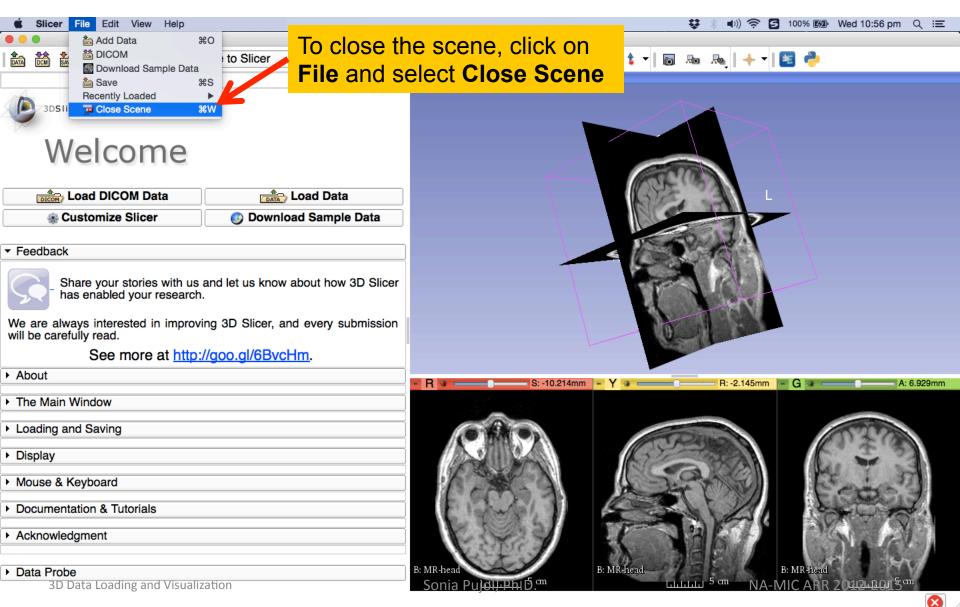




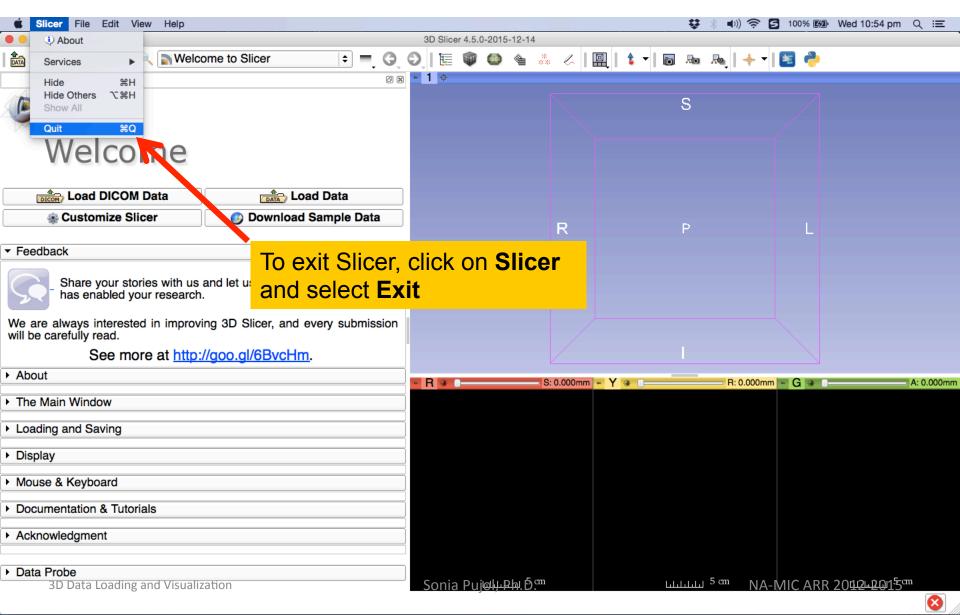


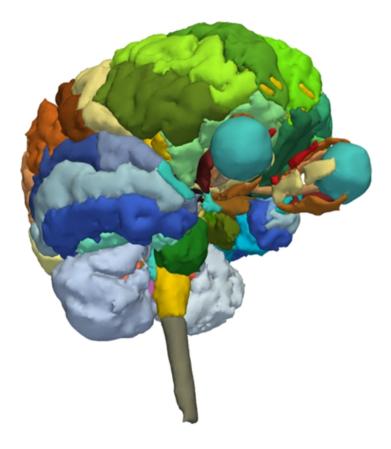


Close the scene



Exit Slicer





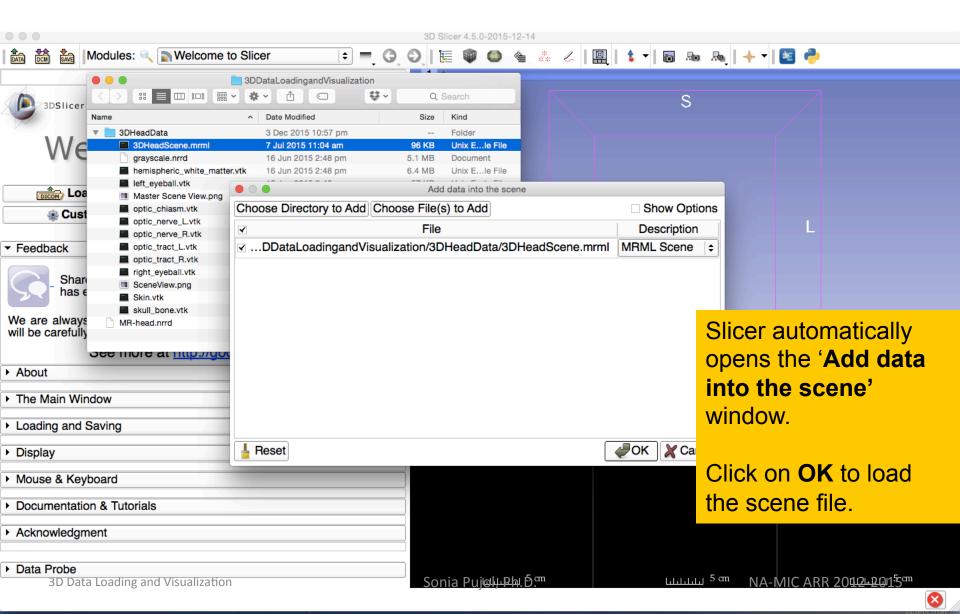
Part 2:

3D visualization of surface models of the brain

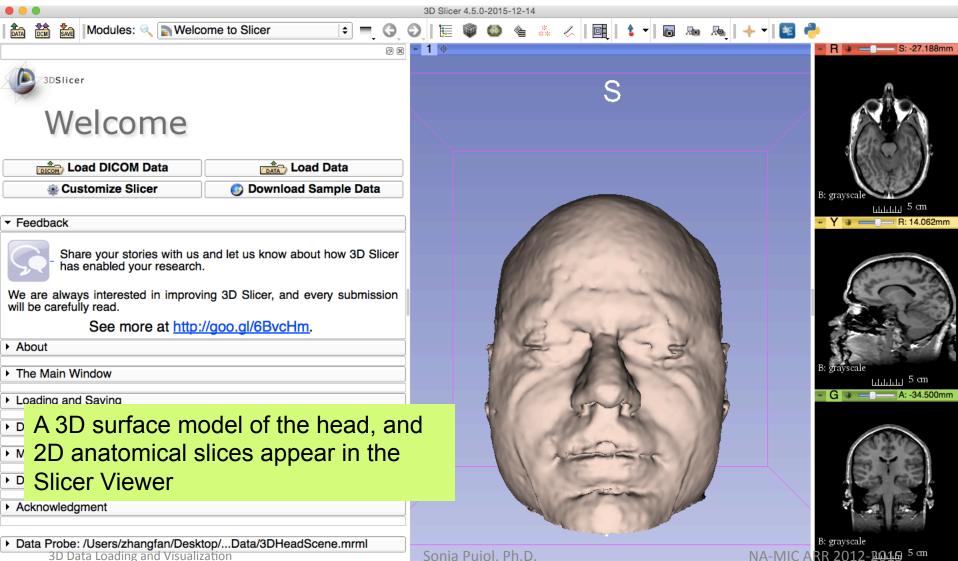
Loading a Scene

3D Slicer 4.5.0-2015-12-14								
🚋 📸 🐜 Modules: 🔍 🔄 Welcome to Slicer 🛛 🗢 🚍 🕤 🕤 👘 🏣 🕼 🗶 🍓 🞄 🥢 🖳 🖳 📩 🔸 🗸 📘 💀 💀 📥 🚸 🗸 🗾 🔁								
	· · ·	1 .		-	•			
3DSlicer Welcome				S				
Load DICOM Data	Load Data							
Customize Slicer	ownload Sample Data							
	•••	🖁 Drag and	drop th	o filo				
▼ Feedback								
	Name	'3DHeadS	Scene i	mrml' in	nto Slicer			
Share your stories with us and let us	V JDHeadData	OBIICUU						
has enabled your research.	3DHeadScene.mrml	7 Jul 2015 11:04 am	96 KB	Unix Ele File				
We are always interacted in improving OD Oli	grayscale.nrrd	16 Jun 2015 2:48 pm	5.1 MB	Document				
We are always interested in improving 3D Slic will be carefully read.			6.4 MB	Unix Ele File				
	left_eyeball.vtk	16 Jun 2015 2:48 pm	57 KB	Unix Ele File				
See more at http://goo.gl/6	Master Scene View.png	7 Jul 2015 11:04 am 16 Jun 2015 2:48 pm	379 KB 14 KB	PNG image Unix E…le File				
► About	optic_cnasm.vtk	16 Jun 2015 2:48 pm	28 KB	Unix Ele File				
- About	optic_nerve_R.vtk	16 Jun 2015 2:48 pm	20 KB	Unix Ele File	R: 0.000mm - G	A: 0.000mm		
▶ The Main Window	optic_tract_L.vtk	16 Jun 2015 2:48 pm	18 KB	Unix Ele File				
	optic_tract_R.vtk	16 Jun 2015 2:48 pm	16 KB	Unix Ele File				
Loading and Saving	right_eyeball.vtk	16 Jun 2015 2:48 pm	53 KB	Unix Ele File				
	SceneView.png	7 Jul 2015 11:04 am	379 KB	PNG image				
► Display	Skin.vtk	16 Jun 2015 2:48 pm	3.5 MB	Unix Ele File				
	skull_bone.vtk	16 Jun 2015 2:48 pm	4.8 MB	Unix Ele File				
Mouse & Keyboard	MR-head.nrrd	16 Mar 2012 5:43 pm	6.6 MB	Document				
,								
 Documentation & Tutorials 								
L. A classes la deservat								
Acknowledgment								
Data Probe								
3D Data Loading and Visualization	Sonia Pui olu Ph .Đ.ª	n	ليليليليا	」 ⁵ cm NA-MIC	ARR 2042+20155m			
	-	50ma r aj oi, r m .D.				<u>ARR 2012 2015</u>		

Loading a Scene



Loading the Slicer Scene

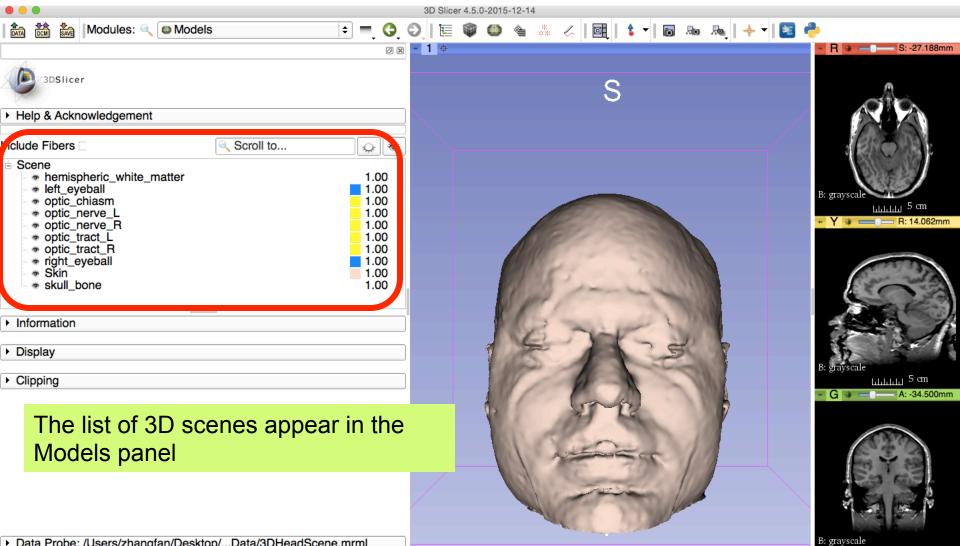


3D Data Loading and Visualization

Loading the Slicer Scene

•••			3D Slicer 4.5.0-2015-12-14	
💼 💏 🐜 Modules: 🗆	Welcome to Slicer	= G () 🔚 🖤 🚳 🍇 👗 🖉 📓 💺 🛛	🔈 🔶 🕇 📴 🥐
	All Modules	ØX	- 1 e	► R 🐨 = 0 S: -27.188mm
3DSlicer	 Annotations Data DataStore 		S	
Wecor	T ≝ DICOM ∠ Editor			
<u>کارکی</u> Load DICOM D		Data		
✓ Feedback	E Subject Hierarchy			B: grayscale Liller 5 cm
Shar your storie has nabled you	View Controllers Volume Rendering Volumes	3D Slicer		
will be careful read.	ir Welcome to Slicer	omission	CP (The second	
About The Main V indow Loading an Saving	e Informatics Registration Segmentation Quantification Diffusion		1 A A A	B: grayscale Lililit 5 cm G G A: -34.500mm
Select the Models	Modules menu and	d sele	ct	
 Documentation & Tutoria Acknowledgment 	Utilities Developer Tools Legacy			
 Data Probe: /Users/zhang 3D Data Loading at 		rml	Sonia Pujol, Ph.D.	B: grayscale NA-MIC ARR 2012- <u>2015</u> ^{5 cm}

Models Module

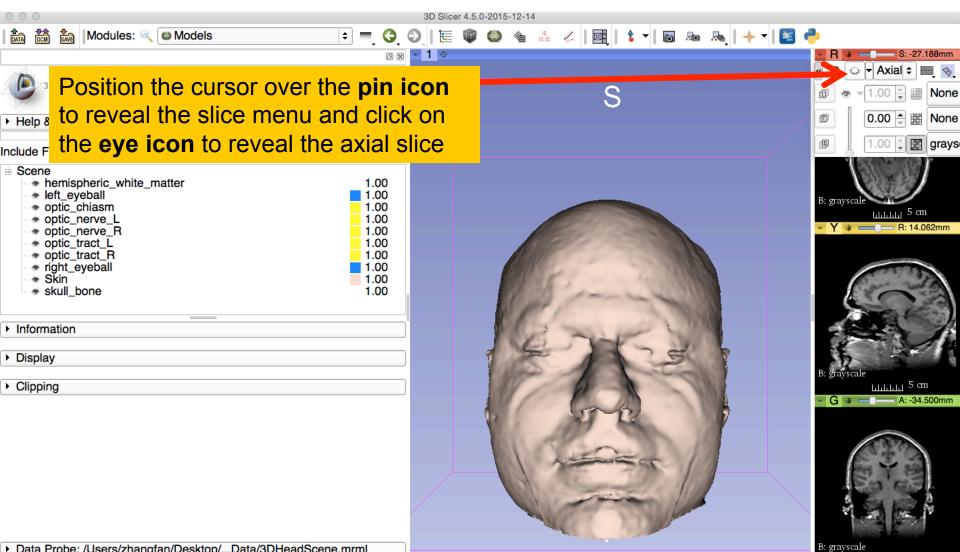


Data Probe: /Users/zhangfan/Desktop/...Data/3DHeadScene.mrml
 3D Data Loading and Visualization

Sonia Pujol, Ph.D.

NA-MIC ARR 2012-2019 5 cm



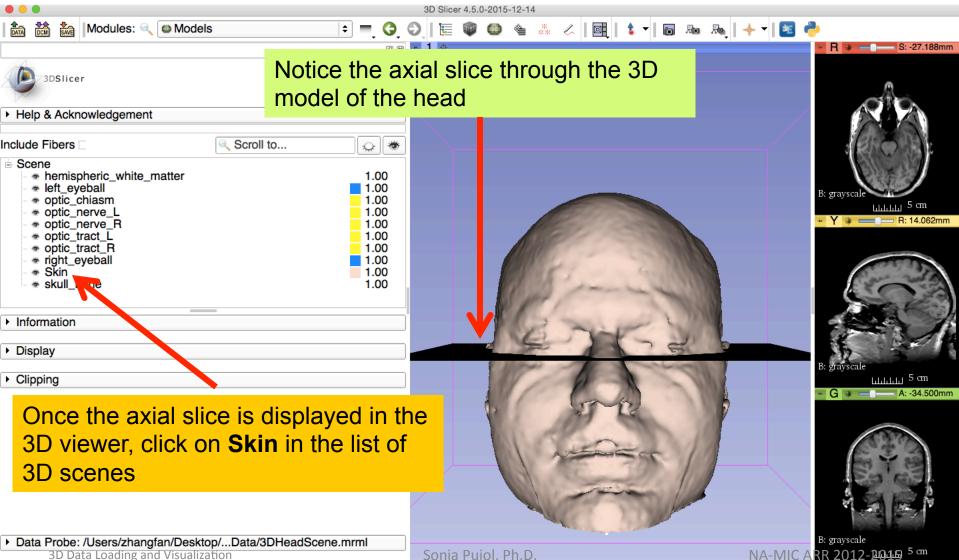


Data Probe: /Users/zhangfan/Desktop/...Data/3DHeadScene.mrml
 3D Data Loading and Visualization

Sonia Pujol, Ph.D.

NA-MIC ARR 2012-2015 5 cm





3D Data Loading and Visualization

Sonia Pujol, Ph.D.

• • •		3D Slicer 4.5.0-2015-12-14	
Modules: 🔍 🚳 Models	= = 🔾 🤇) 🔚 🖤 🚳 🐁 🙏 📴 🕇 🕇 🐻 🔈 🔩 🚽	k 🗸 📧 👶
	0 ×	► 1 ¢	R * S: -27.188mm
3DSlicer		S	
 optic_tract_L optic_tract_R right_eyeball Skin skull_bone 	1.00 1.00 1.00 1.00 1.00		
	1.00		
Information			B: grayscale
▼ Display			► Y 🛊 💳 🕞 R: 14.062mm
▼ Visibility			
Visible: ✓ View: All		and the second sec	
		and for a second	
Slice Intersections Visible:			
Slice Intersections Thickness: 1 px	•	E HS DI	
Representation		A A A A	B: grayscale
r Color –			• G • - A: -34.500mm
	and		- C - A 54.500mm
Scroll down the Models tabs			
Iocate the "Color" tab. Lower	the	A ANTER /	
Opacity to a transparent level	l,		Sa ce
around .30			
,			
Data Probe: /Users/zhangfan/Desktop/Data/3DHeadScene			B: grayscale

3D Data Loading and Visualization

Sonia Pujol, Ph.D.

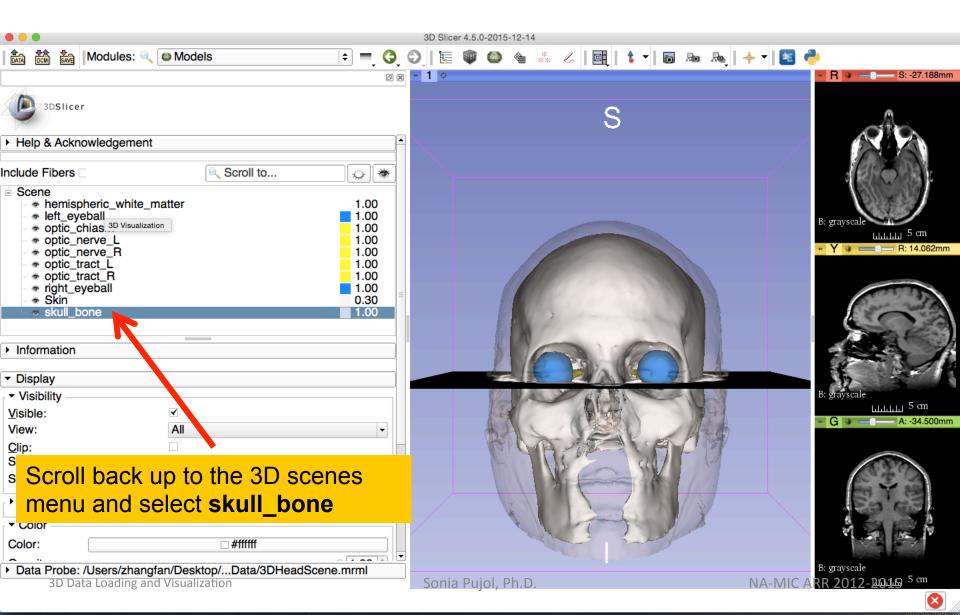
NA-MIC ARR 2012-2015 5 cm

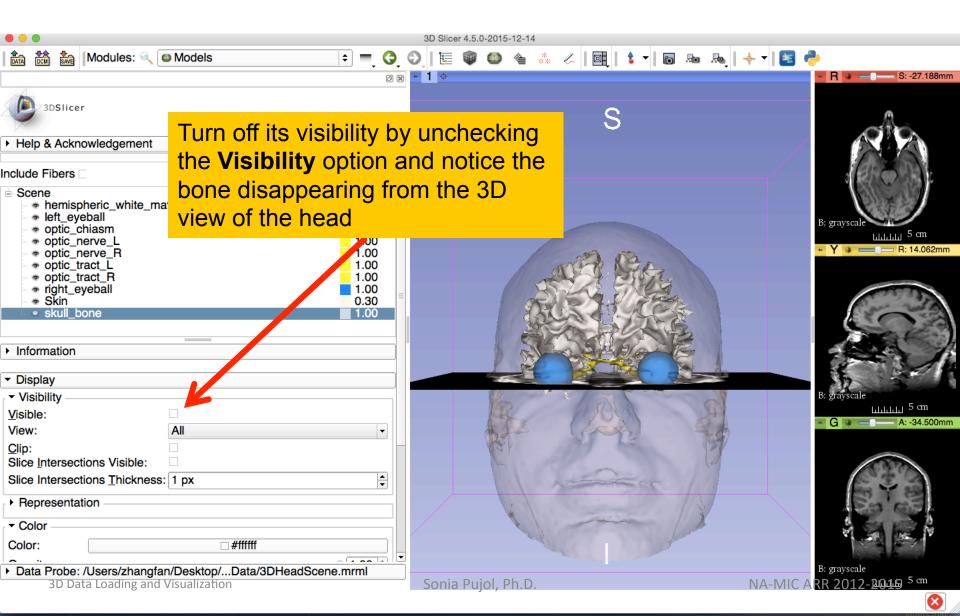
⊗

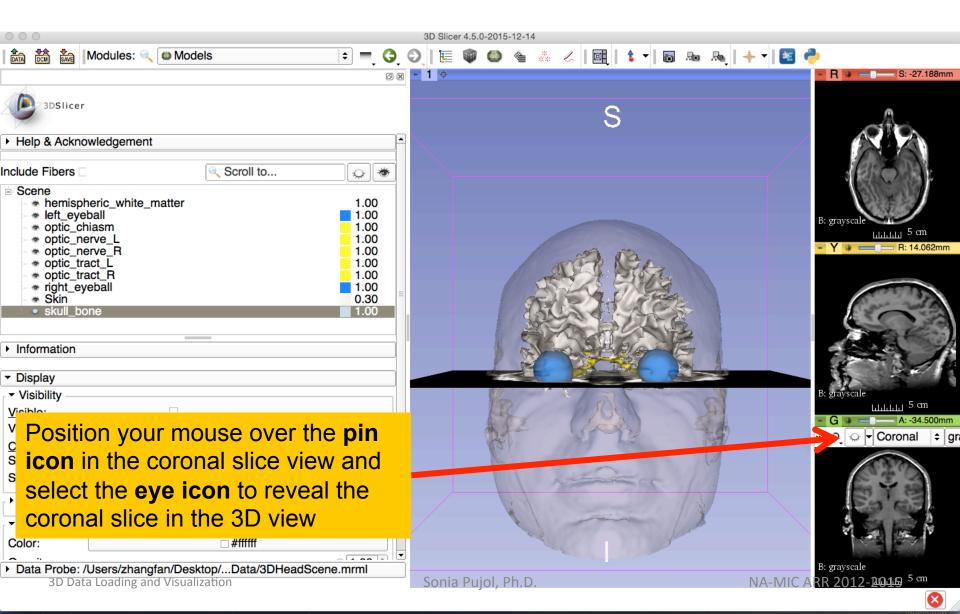
• • •	3D Slicer 4.5.0-2015-12-14	
📩 🚵 Modules: 🔍 🖾 Models 😂 = 🕻) () 🗄 🖤 🚳 🎕 👗 🖉 🖳 🕯 🗸 🖓 🔂	🔶 🗸 🛅 🥐
	9 ∞ * 1 ⊕	R * S: -27.188mm
3DSlicer	S	
• optic_tract_L 1.00 • optic_tract_R 1.00 • right_eyeball 1.00 • Skin 0.30		
→ skull_bone 1.00		
Information		B: grayscale
- Display		Y
✓ Visibility		
<u>V</u> isible: ✓		
View: All		
Clip: Slice Intersections Visible:		Sector 1
Slice Intersections Thickness: 1 px		
Representation		
▼ Color		B: grayscale Lililili 5 cm
Color: #ffddce		► G ★ = - A: -34.500mm
Opacity: 0.30	Reflection and the second	
	IS TREE AT PUT	and the second
Notice the skin has become almost statements	t	
fully transparent		So tal
Scalars		
, Scalais		
Data Probe: /Users/zhangfan/Desktop/Data/3DHeadScene.mrml 3D Data Loading and Visualization	Sonia Pujol, Ph.D.	B: grayscale NA-MIC ARR 2012-2015 ⁵ cm

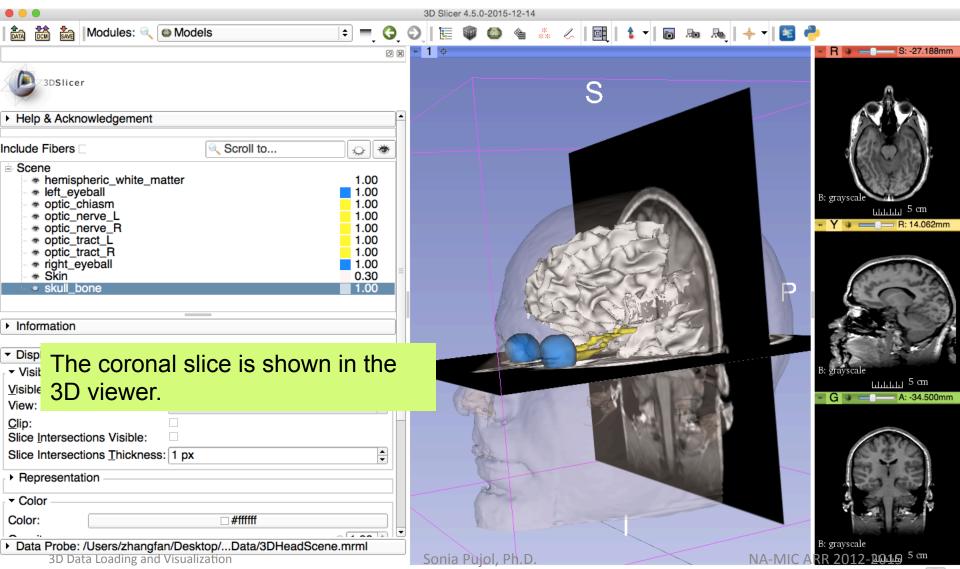
Sonia Pujoi, Ph.D

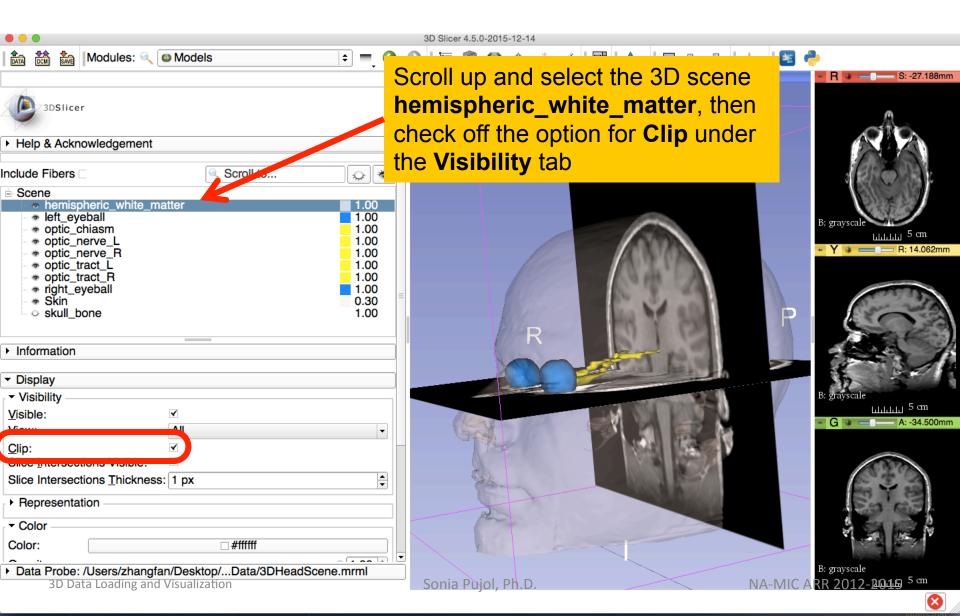
8





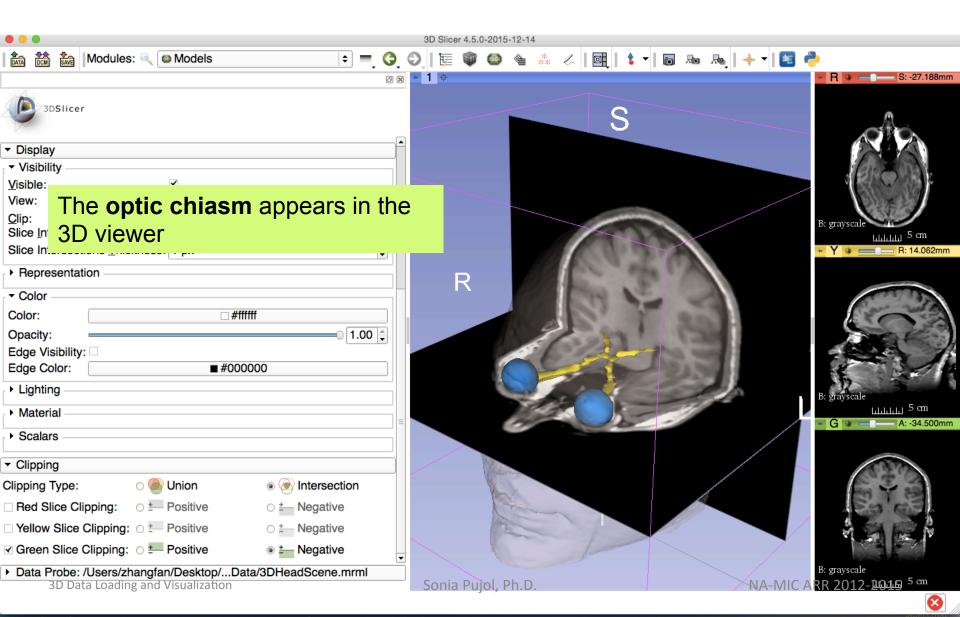


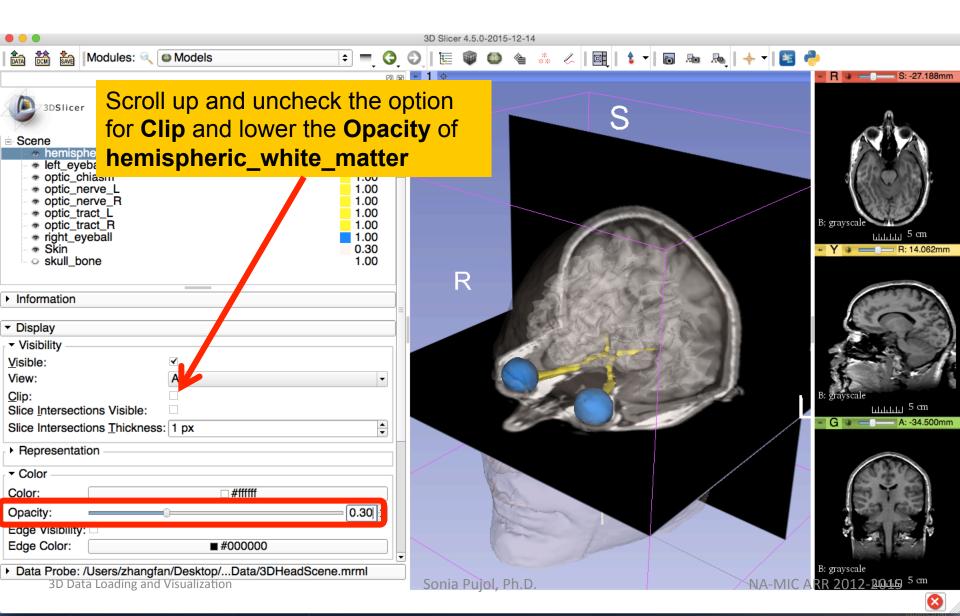




	3D Slicer 4.5.0-2015-12-14	
) 🔚 🌒 🎱 🍓 恭 🟑 📴 🕯 🕶 🗛	
8	• 1 ¢	R # S: -27.188mm
3DSlicer	S	
▼ Display		
Visibility Visible: View: All ✓		
Clip: ✓		B: grayscale
Scroll down and find the tab Clipping , and check off the options for Green Slice Clipping and Negative Space Edge Color: • #000000 • Lighting • Material • Scalars	R	Lililii 5 cm - Y → R: 14.062mm F: grayscale Lililii 5 cm C → C → A: -34.500mm
✓ Clipping		
Clipping Type: O linion O Clipping Type:		633
□ Red Slice Clipping: ○ ± Positive ○ ± Negative		Sa' al
Action Olipping: 5 th Realities 5 th Negative		
✓ Green Slice Clipping: ○		
Data Probe: /Users/zhangfan/Desktop/Data/3DHeadScene.mrml 3D Data Loading and Visualization	Sonia Pujol, Ph.D.	B: grayscale NA-MIC ARR 2012-2015 ^{5 cm}

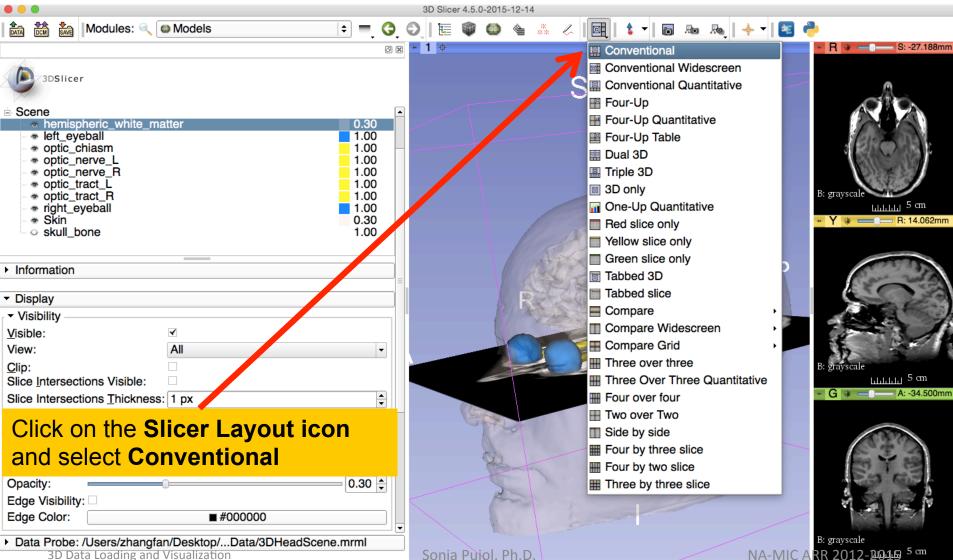
8





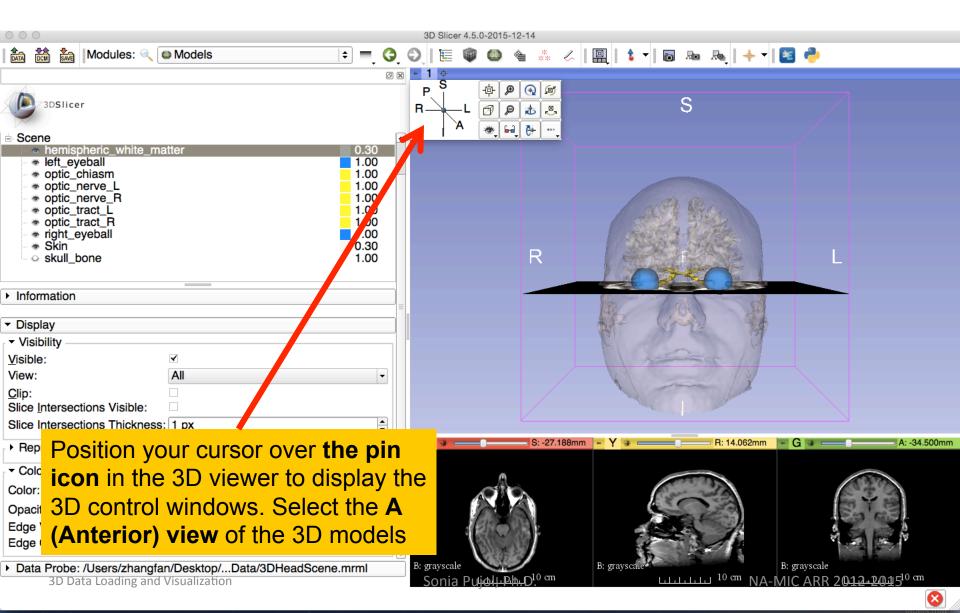
	3D Slicer 4.5.0-2015-12-14
📩 🚵 Modules: 🔍 🖾 Models 🗢 🗘	🕤 🏣 🌒 🌰 🞄 🥢 📴 🖕 🕶 👦 🗛 🔶 🗸 🔯
3DSlicer	S
Scene Scene O.30	
* Internation 0.30 * left_eyeball 1.00 * optic_chiasm 1.00 * optic_nerve_L 1.00 * optic_nerve_R 1.00 * optic_tract_L 1.00 * optic_tract_R 1.00 * istrict_reve_R 1.00 * skin 0.30 • skull_bone 1.00	B: grayscale Liddidd 5 cm Y = - R: 14.062mm
► Information	
 Display Visibility Visibility Visibility Visibility Visibile: View: All Clip: Slice Intersections Visible: Slice Intersections Thickness: I px F The intersection of the white matter Surface with the 2D anatomical Op slices are shown in the 2D viewers Edge Color: #000000 Data Probe: /Users/zhangfan/Desktop/Data/3DHeadScene.mrml 	B: grayscale
3D Data Loading and Visualization	Sonia Pujol, Ph.D. NA-MIC ARR 2012-2015 5 cm

Ø Z - 1	E ♥ ♥ ♠ ♣ ≮ ■ ↓ ▼ ■ № № + ▼ E ₽ S
	S
3DSlicer	
Scene • • hemispheric_white_matter 0.30 • left_eyeball 1.00 • optic_chiasm 1.00 • optic_nerve_L 1.00 • optic_nerve_R 1.00 • optic_tract_L 1.00 • right_eyeball 1.00 • skin 0.30 • skull_bone 1.00	B: grayscale Lididud 5 cm Y = R: 14.062mm
► Information	P P
	B: grayscale Lildidd 5 cm C A: 34.500mm
Position your cursor over the pin icon in the corona slice view and unselect the eye icon	Coro ‡ ge ‡
Edge Color: ■ #000000 ▼ Data Probe: /Users/zhangfan/Desktop/Data/3DHeadScene.mrml 3D Data Loading and Visualization Setting and Visualization	onia Pujol, Ph.D. B: grayscale NA-MIC ARR 2012-2010 5 cm



3D Data Loading and Visualization

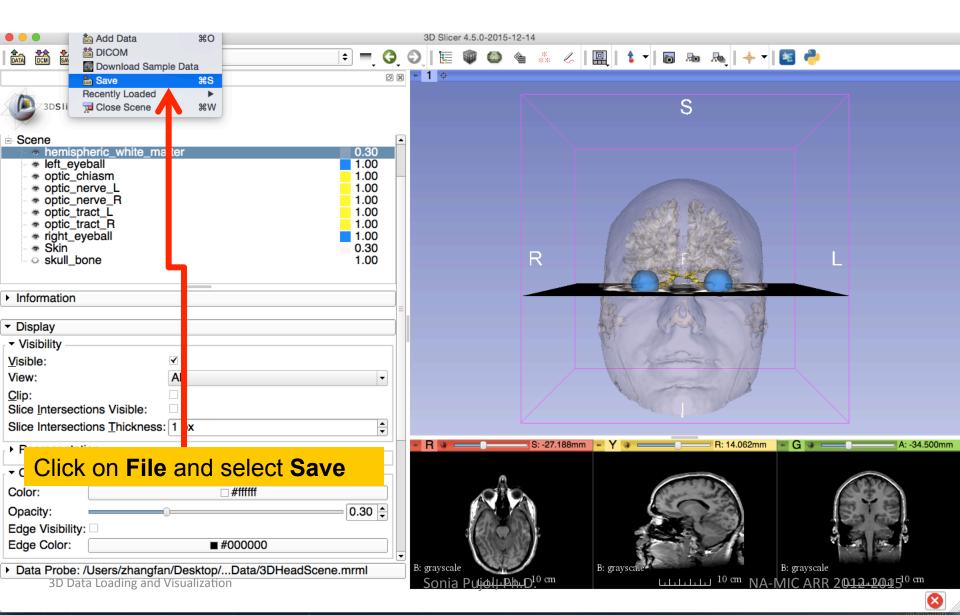
Sonia Pujol, Ph.D



hemispheric_white_matter.vtk left_eyeball.vtk optic_chiasm.vtk optic_nerve_L.vtk optic_tract_L.vtk optic_tract_R.vtk right_eyeball.vtk Skin.vtk skull_bone.vtk grayscale SceneViewToplevelHierarchyNode1 Default Scene Camera1 Default Scene Camera2 Default Scene Camera3 Default Scene Camera4 Default Scene Camera5 Default Scene Camera6 Axial Sagittal Coronal Master Scene View Default Scene Camera7 Default Scene Camera

Part 3:

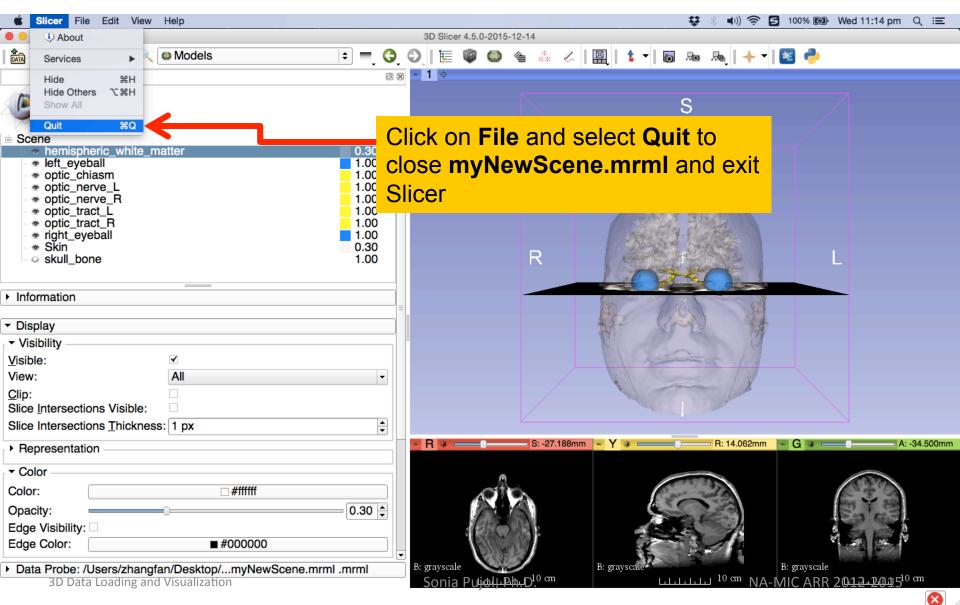
Saving a scene



		3D	Slicer 4.5.0-2015-12-14					
🚵 🚵 Modules: 🔍 🙆 Models 主 = 😋 😋 🏣 🚳 🎱 🐁 🦗 📓 🕏 🗸 📓 💩 👞 🔶 🔶								
3DSlicer		he Save Scene a vindow lists all the	and Unsaved Data elements of the	S				
B Scene		licer scene.		□ Show options				
left_eye	File Name	File Format	Directo	ry				
 optic_cl optic_n 	3DHeadScene.mrml	MRML Scene (.mrml)	/Users/zhangfan/Desktop/3DDataLoa	adingandVisualization/3DHeadData				
 optic_n optic tr 	hemispheric_white_matter.v	tk Poly Data (.vtk)	/Users/zhangfan/Desktop/3DDataLoa	adingandVisualization/3DHeadData				
 optic_tr right_ey 	left_eyeball.vtk	Poly Data (.vtk)	/Users/zhangfan/Desktop/3DDataLoa	adingandVisualization/3DHeadData				
🛛 🕸 Skin	optic_chiasm.vtk	Poly Data (.vtk)	/Users/zhangfan/Desktop/3DDataLoa	adingandVisualization/3DHeadData				
⇔ skull_b¢	optic_nerve_L.vtk	Poly Data (.vtk)	/Users/zhangfan/Desktop/3DDataLoa	dingandVisualization/3DHeadData				
• Information	optic_nerve_R.vtk	Poly Data (.vtk)	/Users/zhangfan/Desktop/3DDataLoa	adingandVisualization/3DHeadData	alization/3DHeadData			
 Information 	optic_tract_L.vtk	Poly Data (.vtk)	Users/zhangfan/Desktop/3DDataLoa	adingandVisualization/3DHeadData				
 Display 	optic_tract_R.vtk	Poly Data (.vtk)	/Users/zhangfan/Desktop/3DDataLoa	adingandVisualization/3DHeadData				
 Visibility — 	right_eyeball.vtk	Poly Data (.vtk)	/Users/zhangfan/Desktop/3DDataLoa	dingandVisualization/3DHeadData				
<u>V</u> isible: View:	Skin.vtk	Poly Data (.vtk)	Users/zhangfan/Desktop/3DDataLoa	adingandVisualization/3DHeadData				
<u>C</u> lip:	skull_bone.vtk	Poly Data (.vtk)	/Users/zhangfan/Desktop/3DDataLoa	adingandVisualization/3DHeadData				
Slice Intersecti	grayscale.nrrd	NRRD (.nrrd)	Users/zhangfan/Desktop/3DDataLoa	adingandVisualization/3DHeadData				
Slice Intersecti	Master Scene View.png	PNG (.png)	Users/zhangfan/Desktop/3DDataLoa	adingandVisualization/3DHeadData				
Representation					A: -34.500mm			
- Color		Change directory for	selected files	🔚 Save 💥 Cancel				
Color:	□ #ffff	f			3.00			
Opacity:	0	0.30 🗘			Ye			
Edge Visibility:								
Edge Color:	■ #0000	00						
Data Probe: /Users/zhangfan/Desktop/Data/3DHeadScene.mrml B: grayscale B: grayscale B: grayscale B: grayscale								
	Loading and Visualization	So	nia Pu ijo վ. Թ. հ. D ^{.0 cm}	10 cm NA-MIC ARR 204 لىلىلىلىل	<u>12₊201</u> 5 ^{10 cm}			

8

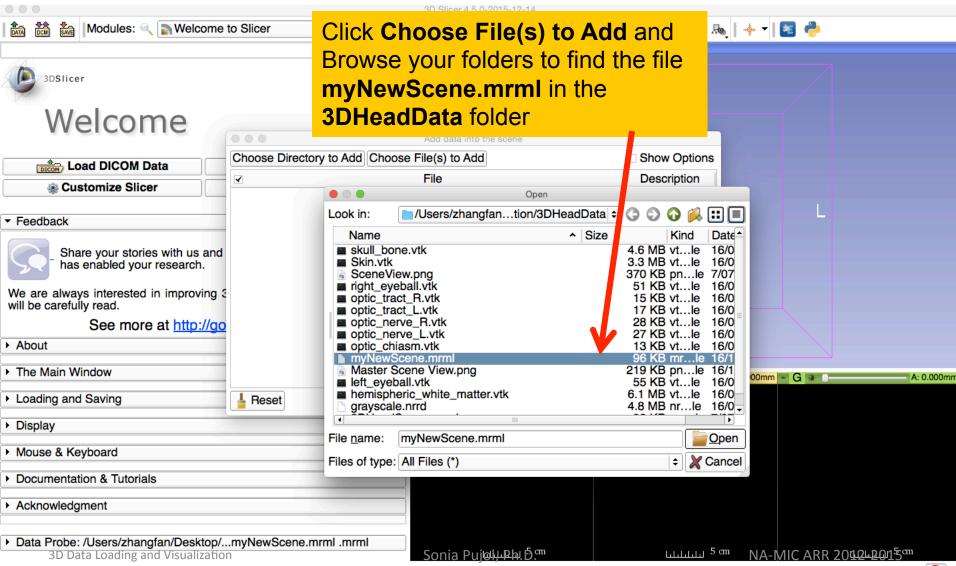
					3D Slice	4.5.0-2015-12-14			
	*	Mod	lules: 🔍 📷 Welcome to Slicer	= 3 0				k 🗸 🖪 🦲	
		1			1 o				
Þ	3DSlic	er					S		
				i	🏝 Save S	Scene and Unsaved Data			
	W	el						☐ Show options	
			File Name	File Format			Directory		
		.oad	✓ myNewScene.mrml	MRML Scene (.mrml)	\$	/Users/zhangfan/Des	ktop/3DDataLoadingandVisua	alization/3DHeadData	
	🧃 Cu	ustor	hemispheric_white_matter.vtk	Poly Data (.vtk)	\$	/Users/zhangfan/Des	ktop/3DDataLoadingandVisua	alization/3DHeadData	
		[left_eyeball.vtk	Poly Data (.vtk)	\$	/Users/zhangfan/Des	ktop/3DDataLoadingandVisua	alization/3DHeadData	
- Feed	dba ck	[optic_chiasm.vtk	Poly Data (.vtk)	\$	/Users/zhangfan/Des	ktop/3DDataLoadingandVisua	alization/3DHeadData	
	Sh	are y	optic_nerve_L.vtk	Poly Data (.vtk)	\$	/Users/zhangfan/Des	ktop/3DDataLoadingandVisua	alization/3DHeadData	
		s ena	optic_nerve_R.vtk	Poly Data (.vtk)	\$	/Users/zhangfan/Des	ktop/3DDataLoadingandVisua	alization/3DHeadData	
We an	e lwa	ays ir	optic_tract_L.vtk	Poly Data (.vtk)	\$	/Users/zhangfan/Des	ktop/3DDataLoadingandVisua	alization/3DHeadData	
will be	carefu	ully re	optic_tract_R.vtk	Poly Data (.vtk)	\$	/Users/zhangfan/Des	ktop/3DDataLoadingandVisua	alization/3DHeadData	
		S	right_eyeball.vtk	Poly Data (.vtk)	\$	/Users/zhangfan/Des	ktop/3DDataLoadingandVisua	alization/3DHeadData	
🕨 Abou	ut	[Skin.vtk	Poly Data (.vtk)	\$	/Users/zhangfan/Des	ktop/3DDataLoadingandVisua	alization/3DHeadData	
▶ The	Ma n V	Vindo	skull_bone.vtk	Poly Data (.vtk)	\$	/Users/zhangfan/Des	ktop/3DDataLoadingandVisua	alization/3DHeadData	A: -34.500mm
		[grayscale.nrrd	NRRD (.nrrd)	\$	🛑 /Users/zhangfan/Des	ktop/3DDataLoadingandVisua	alization/3DHeadData	
► Loa	Ch	ock	off the box next	to the scene	\$	/Users/zhangfan/Des	ktop/3DDataLoadingandVisua	alization/3DHeadData	
					bry for	selected files		Save 🗶 Cancel	
► Mo	nar	mec	d 3DHeadScene	.mrml and	JI JI JI			Carlee	ALC: N
► Do	dou	Jple	e click on it.						100
Rename it myNewScene.mrml							>1		
→ Da 3D Data Loading and Visualization Sonia Puiolu-Phu D ¹⁰ cm B: grayscale B:							<u>ᆌ</u> 년 ⁰ cm		
									😣 //



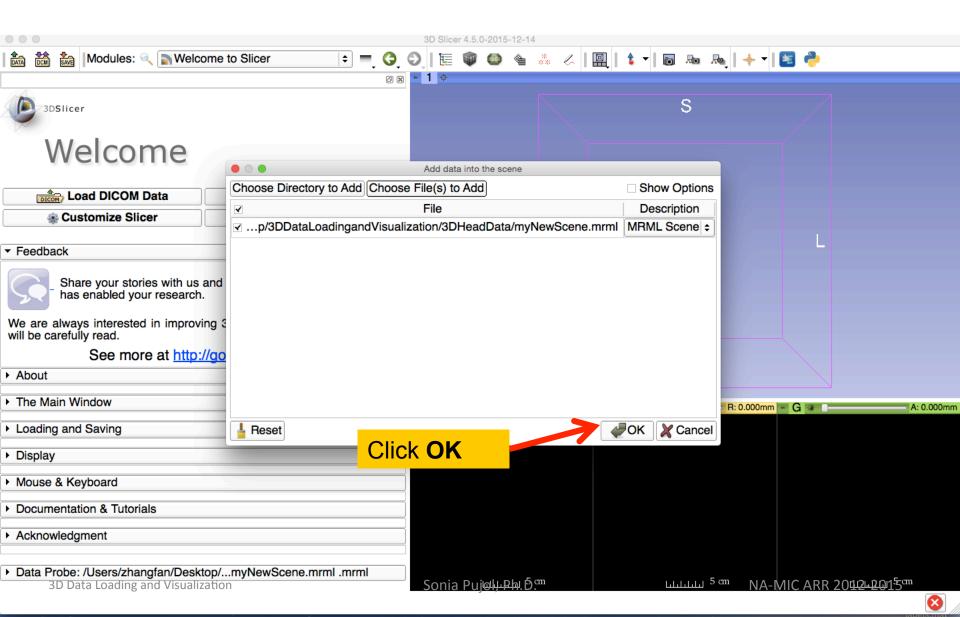
Scene Restore

	3D Slicer 4.5.0-2	015-12-14						
🖹 🚵 🚵 Modules: 🔍 🔊 Welcome to Slicer 🗦 💻 🤤	ତ୍ 🔚 🔍 🄇	🤉 🐏 🔇	* &	🖳 💧 📩 🗕	io Ro	‱ + -	📧 🥐	
Ø 8 3DSlicer	× 1 ¢				S			
Welcome								
Load DICOM Data								
▼ Feedback			R		Р		L	
Share your stories with us and let us know about has enabled your research.	Slicer ar	nd cli	ck oi	n Loac	k			
will be carefully read. See more at http://goo.gl/6BvcHm.								
► About								
The Main Window	• R 🛛 🖛		S: 0.000mm	ı - Y - ∎		— R: 0.000mm	- G	A: 0.000mm
Loading and Saving								
▶ Display								
Mouse & Keyboard								
Documentation & Tutorials								
Acknowledgment								
 Data Probe: /Users/zhangfan/Desktop/myNewScene.mrml .mrml 3D Data Loading and Visualization 	Sonia Pujel	ĥњbþi Điu	1		لىلىلىلىل	^{5 cm} NA-	MIC ARR	20 <u>42-201</u> 5 ^{cm}

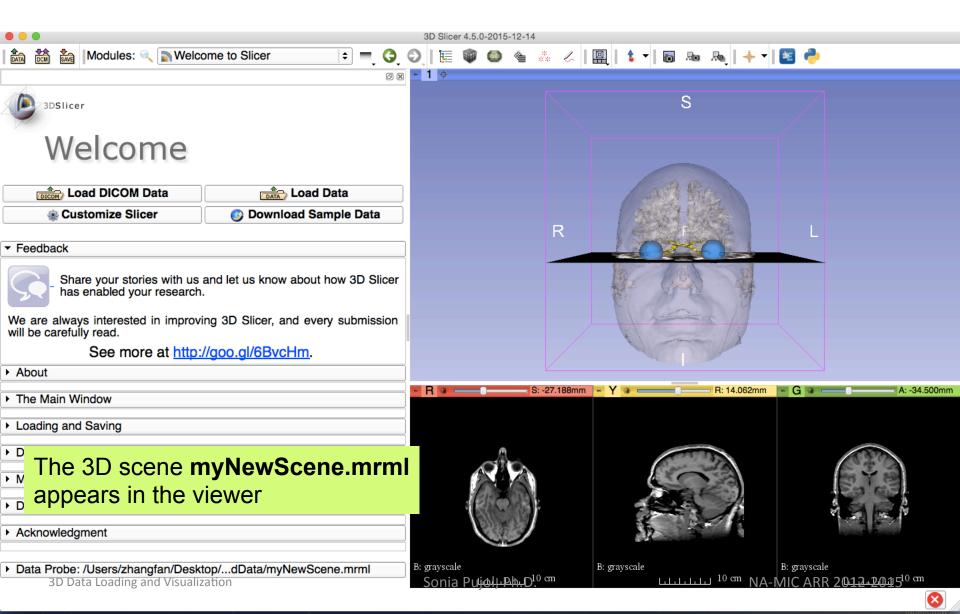
Scene Restore



Scene Restore



Slicer4



Acknowledgments



 National Alliance for Medical Image Computing (NA-MIC)

NIH U54EB005149

- NA
- Neuroimage Analysis Center (NAC) NIH P41RR013218
- Fan Zhang, The University of Sydney